

ARTWORK SELECTION PROCESS



PRESIDENT & OWNER

Will Welch willk@artlineltd.com

SENIOR PROJECT MANAGER

Monique Lexa monique@artlineltd.com

INSTALLATION COORDINATOR

Kelly Lepkowski kelly@artlineltd.com

HOW IT WORKS

STEP 1 - DISCUSSING THE DETAILS

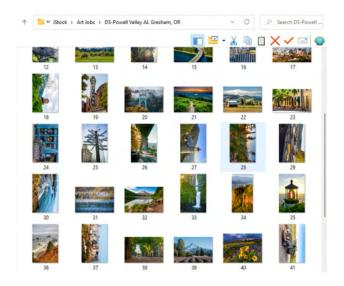
First, tell us what you are looking for in terms of art style, subject matter, and color scheme. One of our designers will discuss these details with you in-depth, before starting the project. Then, tell us your budget for the project!





STEP 2 - ARTWORK SELECTION

After discussing the details, a designer will compile double the amount of artwork requested. The designer does this in order to give you many options and establish a direction for your project.



THOUSAND OAKS HEALTH CARE CENTER Malibu ———

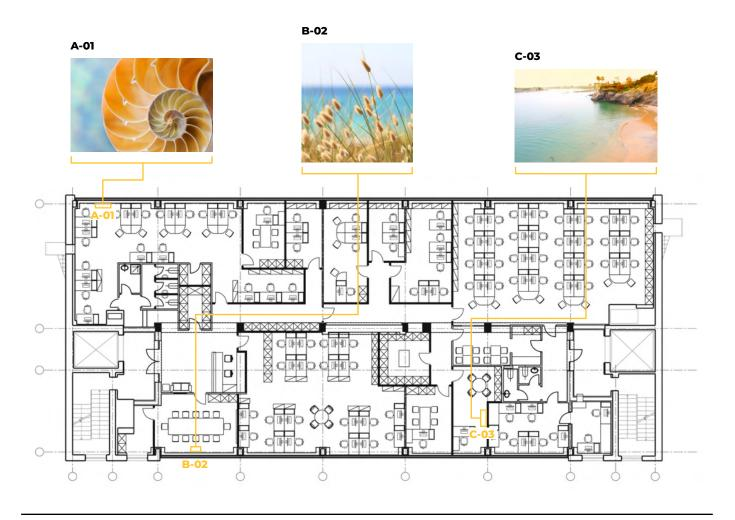






STEP 3 - PLACEMENT PLAN

After selecting the artwork, the designer will thoughtfully place the art in specified areas throughout the facility. A floor plan is needed in order to accurately visualize the space.




STEP 4 - FINAL PRESENTATION/QUOTE


Finally, the designer will provide a detailed artwork presentation listing finish specifications for approval. If you love what you see, then the project goes on to production! It's that simple.



FINE ARTS



REGIONAL




2209 Badger Ct., Waukesha, WI 53188

NATURE



MEMORY CARE



2209 Badger Ct., Waukesha, WI 53188

UNIQUE AND CAPTIVATING

With our variety of art vendors, we are able to provide you with many options for your space. From fine arts to regional photography, our vendors make it possible for your place to stand out.



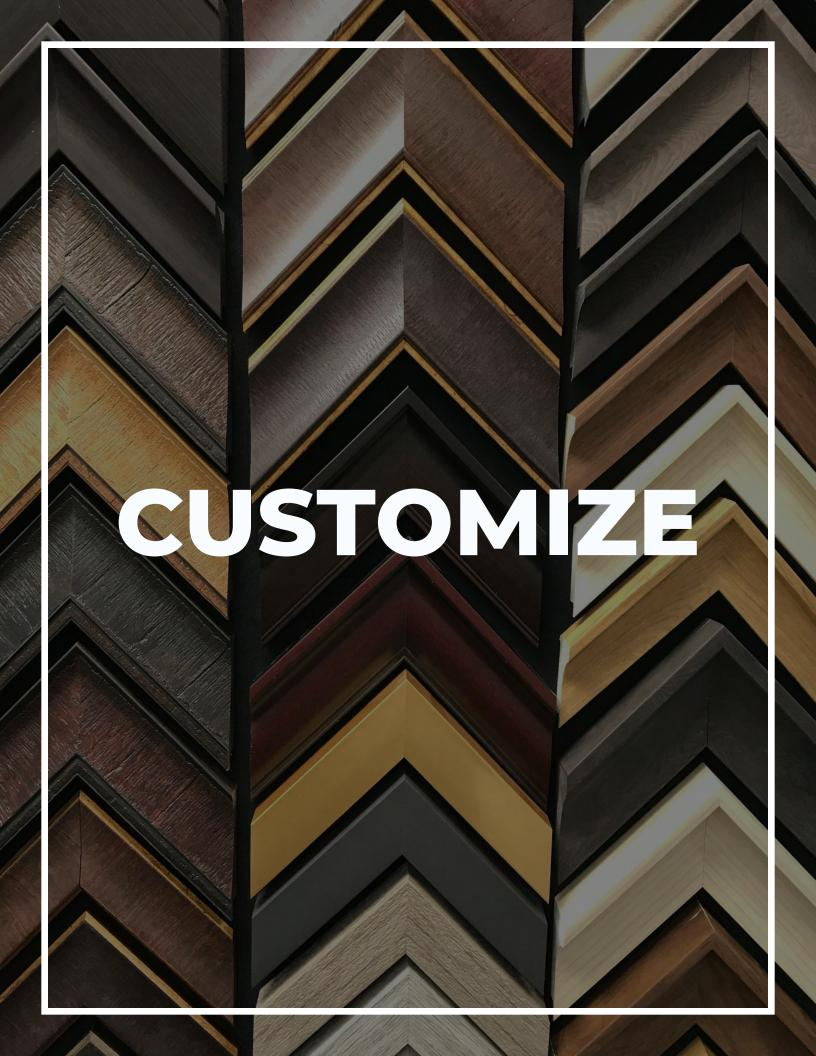




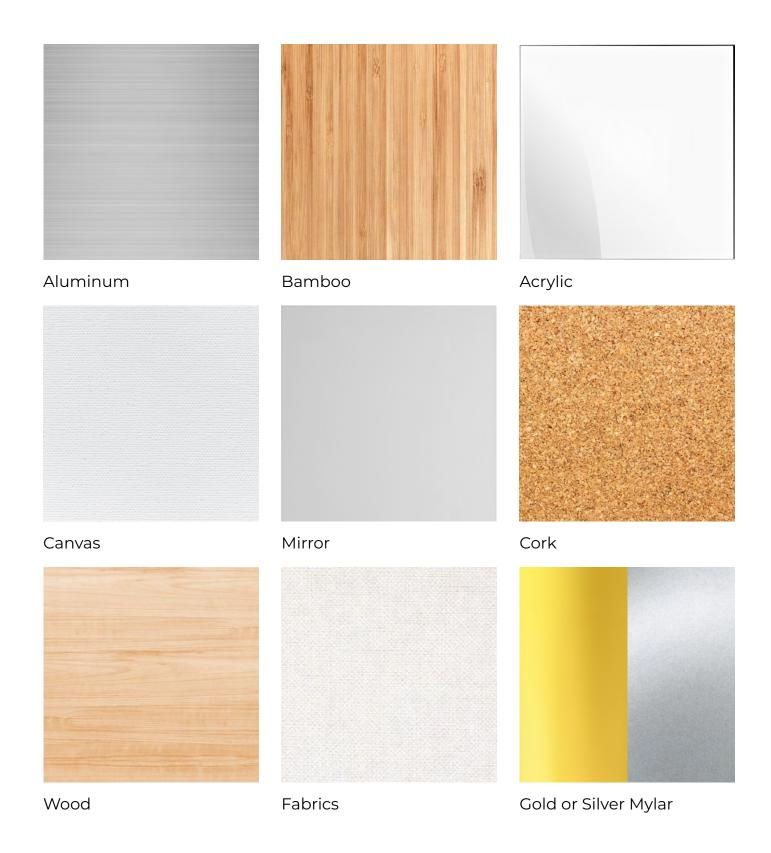








SUBSTRATES



FINISHES



Single Matte



Double Matte



Frame Tight



Canvas Gallery Wrap



Canvas Floating Frame



Acoustic Canvas Panel



Border Without Standoffs




Border With Standoffs



Full Bleed With Standoffs



HANGING METHODS



Standard Security



Leather Straps



Boating Cleat & Rope



French Cleat



Brass Chain



Hanging Rail System



FRAMED ART



SIMPLE

An image framed tight behind glass. A nice, simple way to display your new artwork.



MODERN

An image framed with a single off-white matte behind glass. A more traditional look to properly display your art.



ELEGANT

An image framed with double mattes behind glass. Colored mattes available at an additional cost to make your artwork pop. A slightly more expensive option to elevate your space.

CANVAS



SIMPLE

An image printed on canvas and framed tight.



ELEGANT

An image printed on canvas, stretched around a hidden frame, and finished with a floater frame.

2209 Badger Ct., Waukesha, WI 53188



MODERN

An image printed on canvas and stretched around a hidden frame.



UPGRADE

An image printed on canvas with added embellishments.







CREATE, INNOVATE, DESIGN, & MANUFACTURE

Driven by our passion for beauty and design, we are committed to enhancing the environments people live and gather in. That's why we've made ArtLine an all-encompassing destination for your project needs from start to finish. Our team's expertise in design, architecture, and manufacturing makes what we offer unique to the industry.

At ArtLine, we pride ourselves in finding distinctive and suitable artwork solutions that work with any budget. Our team can manage your entire project from selection to installation. We will ensure that we deliver exceptional quality and service within your budget.





WE WANT TO HEAR FROM YOU!



262.547.6966



support@artlineltd.com



artlineltd.com/contact-us